

## How to monitor marine litter and tourism waste: results from BLUEISLANDS project

#### Michaël Grelaud



nstitut de Ciència Tecnologia Ambientals •UAB



Universitat Autònoma de Barcelona

Brussels, 11 April, 2018



## BLUEISLANDS IN A NUTSHELL

→ 14 partners from 8 countries in a systematic effort to properly identify, address and mitigate the effects of the seasonal variation of waste generation on MED islands



- → Waste Characteristics Study (quantification and characteriszation of waste generated by hotels, restaurants, bars, etc., in selected impact areas). **2018**
- → Monitoring and reuse of wastewater discharges in coastal marine ecosystems. 2017
- → Monitoring of marine litter in 24 beaches of 8 islands (micro- and macroplastics). 2017



#### **BLUEISLANDS Monitoring Marine Litter**



Hypothesis: marine litter on beaches of Mediterranean islands is increasing seasonally due to the increase of visitors during the high touristic season.
→ 3 beaches x 8 islands (highly touristic – used by locals – remote)




#### **Monitoring Marine Litter Touristic beach**



#### **Monitoring Marine Litter Beach used by locals**



#### **Monitoring Marine Litter Remote beach**



#### **BLUEISLANDS Monitoring Marine Litter**



Hypothesis: marine litter on beaches of Mediterranean islands is increasing seasonally due to the increase of visitors during the high touristic season.
→ 3 beaches x 8 islands (highly touristic – used by locals – remote)



**Method:** fixed 100m portion of beach is periodically monitored during both low and high touristic seasons. *The OSPAR guideline for monitoring marine litter on beaches* was adapted to BLUEISLANDS needs (inclusion of the microplastics (<5mm))



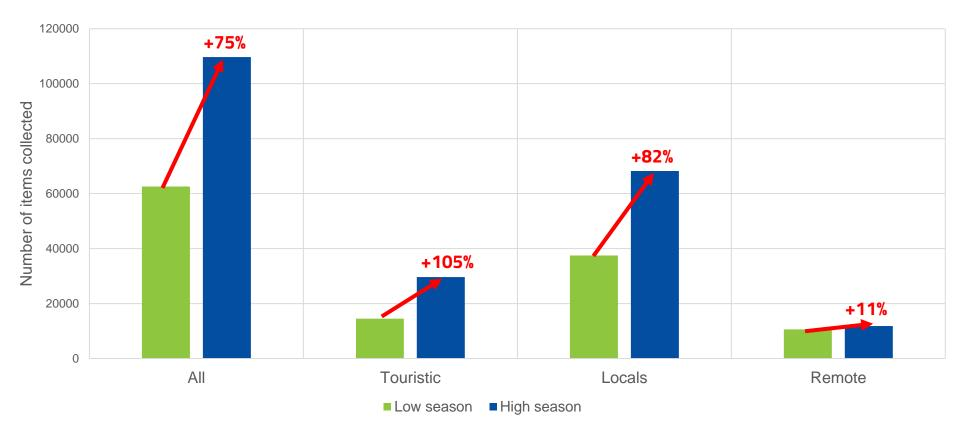
147 surveys on 100m of beach

24 beaches monitored from February 2017 to November 2017

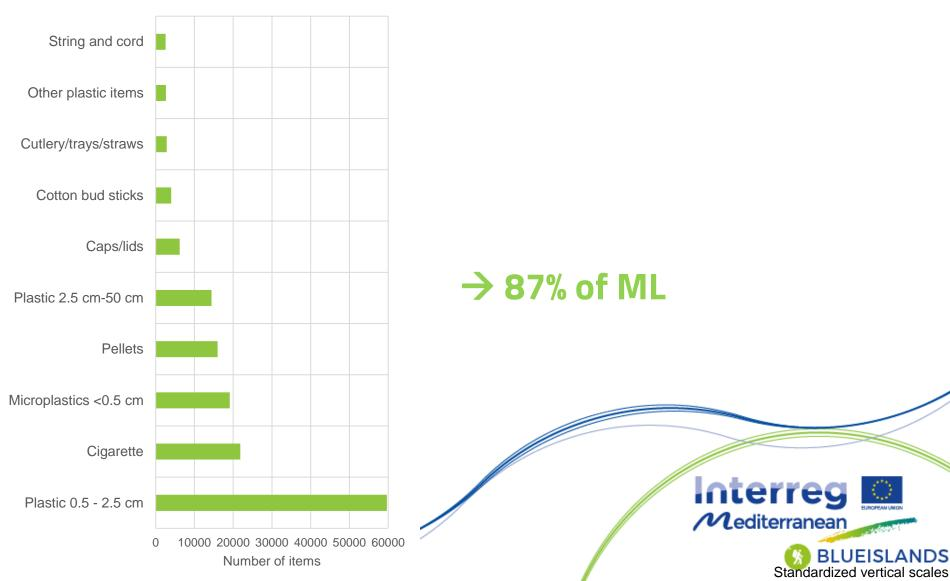
172 255 items collected (64% during high touristic season, 1200 items per survey)

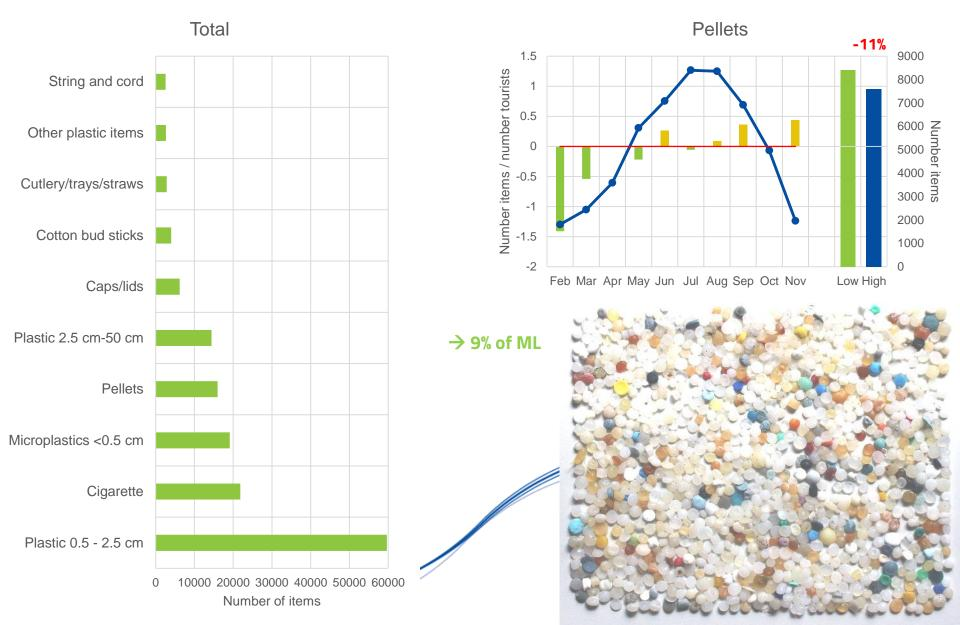


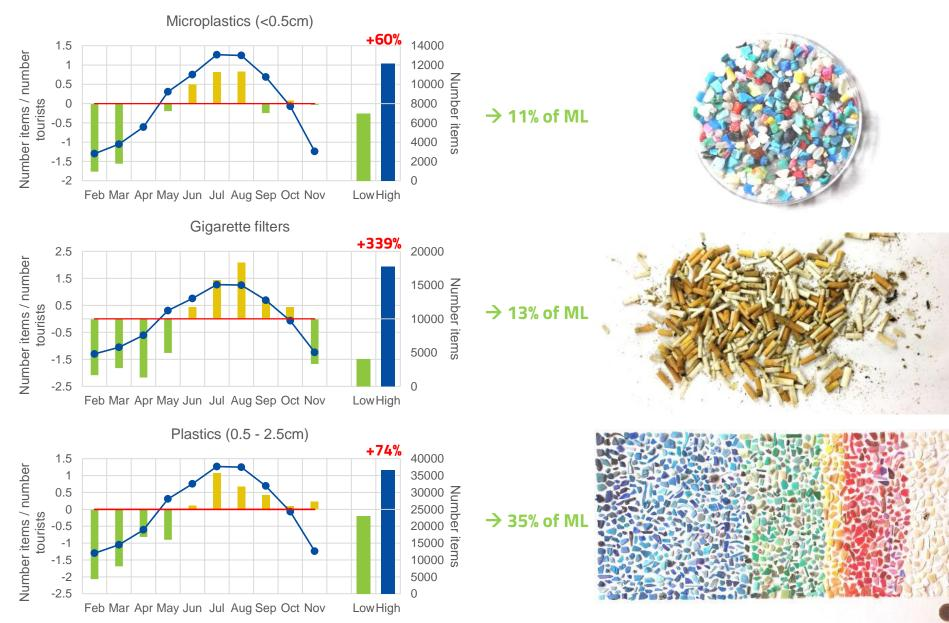
Average increase of **75%** in summer (**11% - 105%** depending the type of beach) Beaches used by locals more impacted (**61%** of the total), followed by the touristic beaches (**26%** of the total) and the remote beaches (**13%** of the total)



#### 10 most abundant items







# Take-home messages:

Increase of the marine litter during the high touristic season in the 3 different types of beach

Beaches used by locals are more affected

Pieces of plastic <2,5 cm and microplastics show a seasonal increase

Thanks



Michaël Grelaud michael.grelaud@uab.cat

